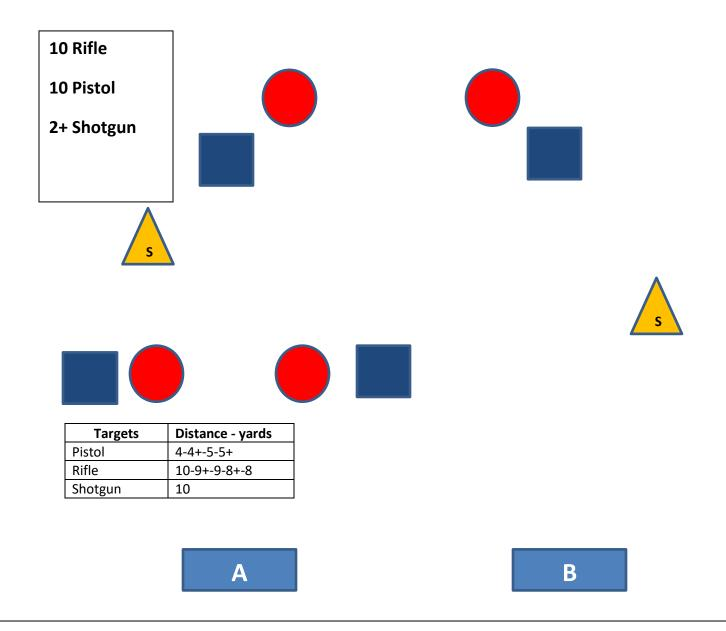


Stage 1 – Lower Gulch

Guns: Rifle loaded ten rounds staged safely. Shotgun open and empty staged safely. Pistols loaded five rounds each holstered.

Start: with gun(s) of choice in hand(s).

- If with pistols, shoot the four pistol targets in a 2-3-3-2 sweep from either end.
- If with rifle, shoot the four rifle targets in a 2-3-3-2 sweep from either end.
- If with Shotgun shoot the two shotgun targets till down.

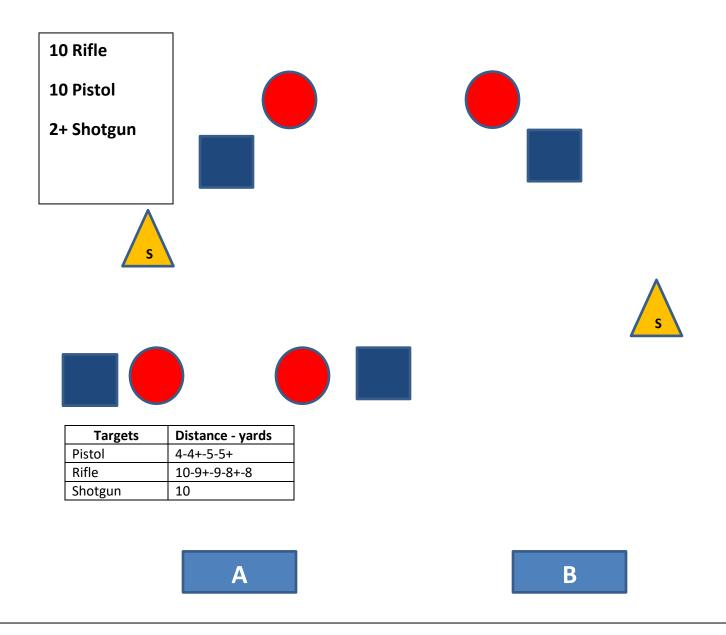


Stage 2 – Lower Gulch

Guns: Rifle loaded ten rounds staged safely. Shotgun open and empty staged safely. Pistols loaded five rounds each holstered.

Start: with hands clasped behind your back.

- If with pistols, shoot the four pistol targets in a Lawrence Welk sweep from either end. 1-2-3-4-
- If with rifle, shoot the four rifle targets the same as the pistols.
- If with Shotgun shoot the two shotgun targets till down.

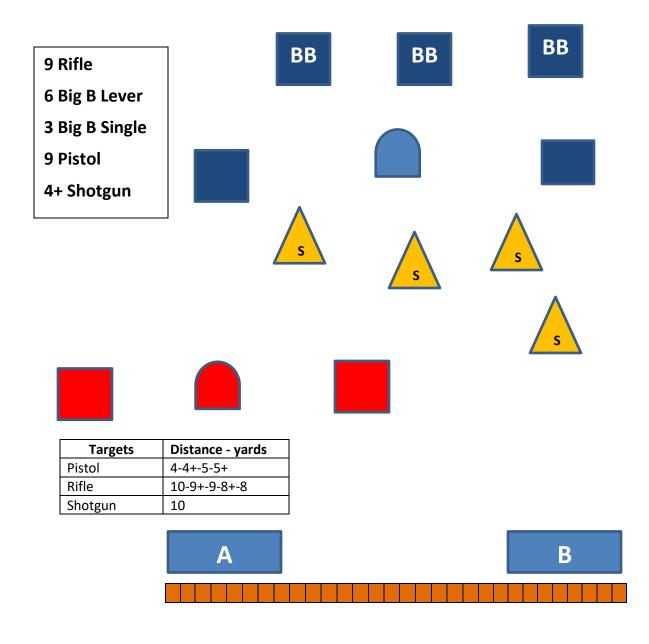


Stage 3 – Lower Gulch

Guns: Rifle loaded ten rounds staged safely. Shotgun open and empty staged safely. Pistols loaded five rounds each holstered.

Start: with hands at SASS default.

- If with pistols, shoot the four pistol targets in a 1,2,1,1 sweep from either end then repeat starting for the opposite end.
- If with rifle, shoot the four rifle targets the same as the pistol targets...
- If with Shotgun shoot the two shotgun targets till down.

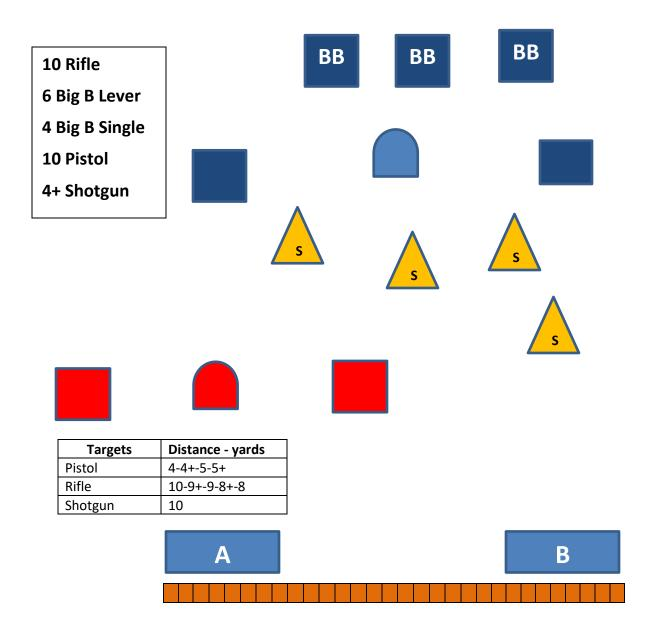


Stage 4 – Middle Gulch

Guns: Rifle loaded NINE rounds staged safely. Shotgun open and empty staged safely. Pistols loaded NINE rounds holstered.

Start: with hands flat on table not touching any gun.

- If with pistols, shoot the three pistol targets in a triple tap sweep.
- If with cowboy rifle, shoot the three rifle targets in a triple tap sweep.
- If with Big Bore lever, shoot the three big bore targets in a double tap sweep.
- If with Big Bore single shot, shoot the three big bore targets in a single tap sweep.
- If with Shotgun shoot the four shotgun targets till down.

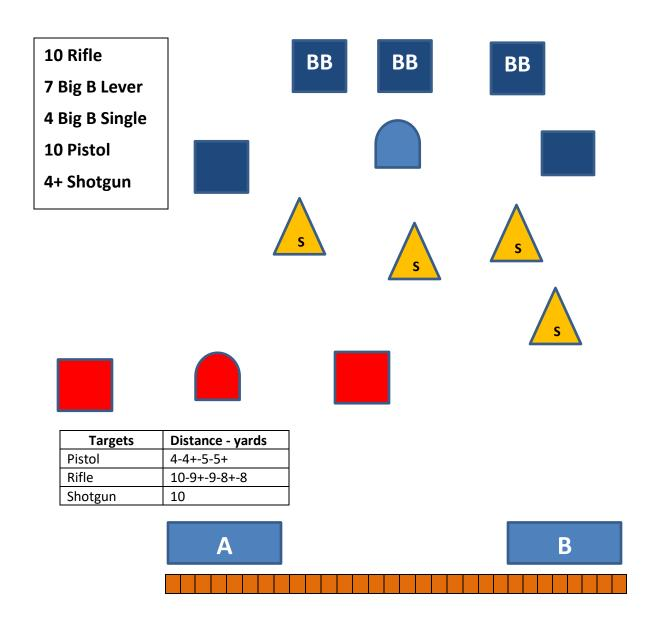


Stage 5 – Middle Gulch

Guns: Rifle loaded ten rounds staged safely. Shotgun open and empty staged safely. Pistols loaded five rounds each holstered.

Start: with hands at sass default.

- If with pistols, shoot the three pistol targets with 4 rounds on an end target, 1 round in the center, 4 rounds on the other outside target, and the last round in the center.
- If with cowboy rifle, shoot the three rifle targets the same as the pistols.
- If with Big Bore lever, shoot the three big bore targets with two on an end target, I in the center, two on the other end, and one on the center target.
- If with Big Bore single shot, shoot I on an outside target, 2 on the center target and 1 on the other outside target.
- If with Shotgun shoot the four shotgun targets till down.



Stage 6 – Middle Gulch

Guns: Rifle loaded ten rounds staged safely. Shotgun open and empty staged safely. Pistols loaded five rounds each holstered.

Start: with hands at low surrender.

- If with pistols, shoot the three pistol targets in a 1,2,2,3,2,2,1,2,2,3 sweep starting from the left.
- If with cowboy rifle, shoot the three rifle targets the same as the pistols.
- If with Big Bore lever, shoot the three big bore targets in a 1,2,2,3,2,2,1 sweep from the left.
- If with Big Bore single shot, shoot the three big bore targets in a 1,2,2,3 sweep from the left.
- If with Shotgun shoot the four shotgun targets till down.